DOI: 10.1111/spc3.12813

EMPIRICAL ARTICLE

WILEY

A global experience-sampling method study of well-being during times of crisis: The CoCo project

Julian Scharbert¹ | Thomas Reiter² | Sophia Sakel² | Julian ter Horst³ | Katharina Geukes¹ | Samuel D. Gosling⁴ Gabriella Harari⁵ 💿 | Lara Kroencke¹ 💿 | Sandra Matz⁶ 💿 | Ramona Schoedel² 0 | Maor Shani³ 0 | Clemens Stachl⁷ 0 | Sanaz Talaifar⁸ 💿 | Natalia M. A. Aguilar⁹ 💿 | Dayana Amante¹⁰ 💿 | Sibele D. Aquino¹¹ () | Franco Bastias¹⁰ () | Jeremy C. Biesanz¹² () Alireza Bornamanesh¹³ <a>[<a>[<a>Chloe Bracegirdle¹⁴ Luís A. M. Campos¹⁵ | Maria C. Ceballos¹⁶ | Bruno Chauvin¹⁷ Sopa Choychod¹⁸ | Nicoleen Coetzee¹⁹ | Vlad Costin²⁰ Gustavo d. S. Machado²¹ ^(D) | Anna Dorfman²² ^(D) | Monika dos Santos²³ D | Rita W. El-Haddad²⁴ D | Małgorzata Fajkowska²⁵ 💿 | Augusto Gnisci²⁶ 💿 | Stavros Hadjisolomou²⁴ D | William W. Hale III²⁷ D | Maayan Katzir²² 💿 | Lili Khechuashvili²⁸ 💿 | Gholamreza Kheirabadi¹³ 💿 | Alexander Kirchner-Häusler²⁰ 💿 | Aslı Göncü Köse²⁹ 💿 | Patrick Ferdinand Kotzur³⁰ 💿 | Sarah Kritzler³¹ Jackson G. Lu³² Khatuna Martskvishvili²⁸ Francesca Mottola²⁶ | Martin Obschonka³³ | Stefania Paolini³⁰ Marco Perugini³⁴ | Odile Rohmer¹⁵ | Yasser Saeedian³⁵ | Jintana Sarayuthpitak¹⁸ 💿 | Sabine Sczesny³⁶ 💿 | Ida Sergi²⁶ 💿 | Ewa Skimina³⁷ 💿 | Thomas Talhelm³⁸ 💿 | Kamonwan Tangdhanakanond¹⁸ 💿 | Tuluce Tokat²⁹ 💿 | Ana R. R. Torres³⁹ | Claudio V. Torres⁴⁰ | Jasper Van Assche⁴¹ |

This is an open access article under the terms of the Creative Commons Attribution License, which permits use, distribution and reproduction in any medium, provided the original work is properly cited.

© 2023 The Authors. Social and Personality Psychology Compass published by John Wiley & Sons Ltd.

Julian Scharbert, Thomas Reiter, Sophia Sakel, and Julian ter Horst share first authorship. Markus Bühner, Maarten van Zalk, and Mitja D. Back share senior authorship.

^{2 of 18} WILEY

Correspondence

Julian Scharbert, University of Münster, Institute for Psychology, Psychological Assessment and Personality Psychology, Fliednerstr. 21, 48149 Münster, Germany. Email: julian.scharbert@wwu.de

Funding information Deutsche Forschungsgemeinschaft

[Corrections added on 5 July 2023 after first online publication: The authorship footnote has been modified on page 1 and the duplicate phrase "experience sampling" has been removed on page 2.]

Abstract

We present a global experience-sampling method (ESM) study aimed at describing, predicting, and understanding individual differences in well-being during times of crisis such as the COVID-19 pandemic. This international ESM study is a collaborative effort of over 60 interdisciplinary researchers from around the world in the "Coping with Corona" (CoCo) project. The study comprises trait-, state-, and daily-level data of 7490 participants from over 20 countries (total ESM measurements = 207,263; total daily measurements = 73,295) collected between October 2021 and August 2022. We provide a brief overview of the theoretical background and aims of the study, present the applied methods (including a description of the study design, data collection procedures, data cleaning, and final sample), and discuss exemplary research questions to which these data can be applied. We end by inviting collaborations on the CoCo dataset.

KEYWORDS

COVID-19, experience-sampling, interdisciplinary, well-being, worldwide

1 | INTRODUCTION

The COVID-19 pandemic not only challenged our physical health but also affected many areas of psychological functioning. People were encouraged to physically distance themselves from others (Morina et al., 2021), work transitioned into a remote context (Rudolph et al., 2021), and countries temporarily closed their borders (Linka et al., 2020). From the onset of the pandemic, it was anticipated that individuals' experience of and reactions to the challenges posed by the crisis would vary. Along these lines, researchers have explored differences in individuals' responses to the pandemic regarding the effects of various personality traits (Anglim & Horwood, 2021; Kroencke et al., 2020; Kroencke et al., 2020; Kroencke et al., 2020; Drefahl et al., 2021; Rammstedt et al., 2022), sociodemographic characteristics (Berkessel et al., 2022; Buecker et al., 2020; Drefahl et al., 2020), cultural aspects (Lu, 2023; Lu et al., 2021), and political views (Collins et al., 2021; Willroth et al., 2022). To preserve and promote well-being during crises like the COVID-19 pandemic, it is vital to (1) describe, (2) predict, and (3) understand such individual differences (cf. Mõttus et al., 2020). The "Coping with Corona" project (CoCo) is a global collaboration of over 60 interdisciplinary researchers established to address these three aims.

Here, we showcase data from the first major subproject of the CoCo project, which is a global study utilizing the *experience-sampling method* (ESM; Csikszentmihalyi & Larson, 1987). We provide a brief overview of the aims

and theoretical background of the project, present the applied methods (including the study design, data collection procedures, data cleaning, and final sample), and discuss the potential use of these data. Based on this presentation, we end by inviting collaborations on the dataset.

1.1 | Three aims of the CoCo project

The CoCo project has three central aims: First, we aim to *describe* individual differences in "Coping with Corona." Studies of the impact of the pandemic on overall mental well-being have found mixed results. For instance, one meta-analysis indicated no effects of lockdowns on well-being (Prati & Mancini, 2021), while reviews focusing on clinical outcomes reported increases in mental health problems (Salari et al., 2020; Vindegaard & Benros, 2020). Importantly, such general effects may hide differences in how people cope with crises. Moreover, considering only trait-level well-being will not detect between-person differences in within-person variability (e.g., greater fluctuation in well-being states), contingencies (e.g., stronger affective reactions to isolation), and trajectories of well-being (e.g., Müller et al., 2023). With CoCo, we aim to provide a comprehensive overview of individual differences in well-being (both between and within persons) and link them to individual characteristics and environmental influences.

Second, we aim to *predict* differences in well-being. One prerequisite for developing interventions to improve well-being during times of crisis is developing predictive, cross-validated models that counteract overfitting (i.e., models achieving high predictive performance on the training but not the test data), thereby increasing generalizability (Yarkoni & Westfall, 2017). For example, state-level data obtained with ESM studies may be used to develop idiosyncratic machine-learning models that individually predict which contexts, interactions, and activities are most beneficial for each person's well-being. However, training such models requires large state-level datasets that have not hitherto been available, especially on an international scale. Thus, one of the central aims of this study is to provide a dataset that is sufficiently large for the development of models that predict individual differences in well-being.

Third, we aim to *understand* these individual differences. One potential driver of such differences may be different environmental challenges during the pandemic, or different responses to such challenges. In that regard, social interaction processes seem particularly relevant, because restrictions during the pandemic mainly concerned our social lives (e.g., see Buecker & Horstmann, 2021). To gain insights into why some people were thriving, while others were struggling, it is important to consider these differences in social interaction processes (Back, 2021; Back et al., 2023).

In the CoCo project, we focus on three aspects of social interactions: First, we investigate social situation selection. The kinds of social interactions in which people engage influence their well-being (Kroencke et al., 2023), so changes regarding the quantity and quality of interactions are expected to directly influence individuals' emotional lives (Krämer et al., 2022). Second, we investigate interpersonal perception. For instance, how positively we perceive others (Rau et al., 2021), how much we think that others like and accept us (Leary & Baumeister, 2000), and how much we perceive ourselves to share the same thoughts and feelings as others (Echterhoff et al., 2009) can be expected to influence well-being. Third, we explore effects of co-regulation, that is, how interaction partners support and mimic each other. This can include beneficial processes like emotional support, but also detrimental processes like co-rumination, that are expected to have diverging effects on individuals' well-being (Butler & Randall, 2013; van Zalk et al., 2011). Figure 1 illustrates how these aspects of social interactions can be influenced by and interact with environmental and individual characteristics to explain differences in well-being during the COVID-19 pandemic. Understanding these dynamics may provide important insights as to why individuals differ in coping with the pandemic.

1.2 | The present study

Given the aims of the CoCo project, two requirements naturally arise: First, describing, predicting, and understanding both intra- and interindividual differences in well-being demands capturing the experiences and behaviors of



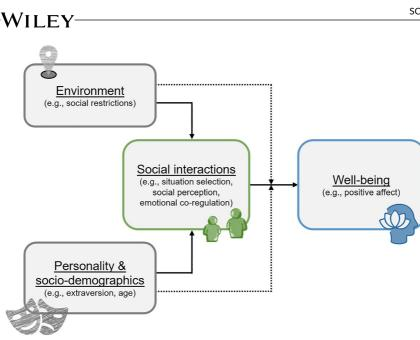


FIGURE 1 Overarching theoretical framework of the CoCo project. Solid arrows illustrate how individual and environmental characteristics can directly influence social interactions (e.g., environmental stressors specific to the pandemic, such as more virtual interactions because of social restrictions), resulting in well-being changes. Dotted arrows illustrate how these factors can alter the effects of social interactions on well-being (e.g., stronger reactions in well-being to positive interpersonal perceptions of individuals high in neuroticism).

individuals in the moment. For this purpose, we applied an ESM design which has become a common method for capturing everyday feelings, thoughts, and behaviors in psychological research over the recent decades (Wrzus & Neubauer, 2022). In this ESM design, participants completed multiple, randomly timed state surveys every day over four weeks. These samples of the participants' everyday experiences approximate everyday perceptions and behavior on the state level, allowing us to capture individual differences regarding both average tendencies (e.g., social interaction frequencies) and dynamics (e.g., well-being levels contingent on characteristics of social interactions).

Second, a pandemic is a global event, with the potential to influence everyone around the world. However, countries were affected to varying degrees locally and over time and governments and citizens differed in the pace and extent of measures taken to inhibit the spread of the virus (e.g., vaccinations, travel policies, social restrictions). For this reason, we collected ESM data in more than 20 countries on all populated¹ continents. While other studies have collected COVID-related data on a global scale (Han et al., 2023; Rathod et al., 2020; van Bavel et al., 2022), they did not capture state-level data and were mostly cross-sectional. The CoCo study provides the first global ESM study that permits researchers to investigate processes underlying effects on well-being and to differentiate how these processes played out differently across several countries.

2 | METHOD

4 of 18

2.1 | Study design and measures

Figure 2 visualizes the basic study design and Table 1 provides an overview of the administered scales. An extensive description is provided in the codebook (see osf.io/dhmpy/). The data collection consisted of a pre-survey, a 4-week ESM period, and a post-survey. The study was conducted online via the software *formr* (Arslan et al., 2020) version v0.18.3. During the pre-survey, participants' email addresses were collected, which were used throughout the study for survey invitations, reminders, and weekly feedback. The first participant entered the study on 12 October 2021, and

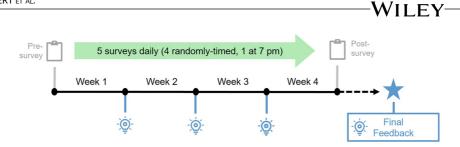


FIGURE 2 Design of the international ESM study.

the last participant completed the study on 15 August 2022. Thus, whereas the data collection period did not cover the onset of the pandemic in 2020, it covered the phase with the highest number of infections worldwide from December 2021 to March 2022 (excluding the spike of infections in the Western Pacific region in December 2022; WHO, 2020).

The pre- and post-survey were largely identical in content and assessed trait-level information regarding participants' personality, well-being, political and COVID-related attitudes, and more. The four-week ESM period began on the first day after completing the pre-survey. During this period, four short ("state") surveys were sent at random times between 9 AM and 6 PM every day, assessing individuals' momentary emotions, thoughts, and perceptions. The individual daily sampling plan was created by splitting the survey window (9 AM to 6 PM) into four equally large blocks and drawing a random timepoint out of each block, respectively, while making sure that two successive state surveys were a minimum of 60 min apart. Upon receiving the invitation to the state survey, participants had 45 min to start the survey, after which the invitation link expired. If participants did not respond within 20 min of receiving the invitation via email, we sent a reminder. These state surveys focused on situational information, momentary well-being, and the last social interaction or individual activity (if no social interaction had occurred within the last hour). Furthermore, a daily survey was sent each day at 7 PM, which participants could fill out until midnight. These daily surveys focused on COVID-related questions and attitudes towards minoritized groups. Lastly, participants received weekly feedback, which became increasingly comprehensive each week but did not contain variables related to the central research questions of the study (see Section 1.1. of the codebook for a more detailed description: osf.io/dhmpy/).

2.2 | Data-collection procedures

Participants were recruited using a convenience sampling strategy with the help of more than 60 collaborators worldwide. The core team of the project developed the initial survey in English which was then translated by professional translators. The collaborators who were native speakers in the respective languages revised the translations to ensure that the content of the survey was identical to the English version. One survey with a unique URL was set up for each language. Participants could choose their preferred language at the beginning of the survey.

All researchers involved in the project disseminated the language-specific links in their countries through various marketing channels including social media, local and digital blackboards, mailing lists, university classes, recruitment panels, and local press releases. In addition, worldwide marketing through online forums (e.g., Reddit) and targeted ads (e.g., via Facebook) was administered. In addition to receiving personalized feedback throughout and after the data collection, participants could take part in a raffle of $10,000 \in$ (prizes ranged from $20 \in$ to $2500 \in$) and, in some cases, received student course credits. Furthermore, we donated $1 \in$ per participant to one of three charity organizations, which participants could select.

The data collection was hosted on a server at the University of Münster in Germany. Ethical approval of the three German universities leading the study covered the complete international study. The data protection officers of these three universities approved the data collection and storage procedures, in accordance with German data security laws.

5 of 18

^{6 of 18} WILEY

TABLE 1	Overview of assessed constructs in the international ESM study.
	overview of assessed constracts in the international Eorier stady.

Data level	Variable groups	Assessed constructs	Items
Trait (pre/post)	Personality	Big Five	60
		Meta-traits (Stability & Plasticity)	10
		Grandiose narcissism	6
		Self-esteem	1
		Honesty-humility	10
	Well-being	Life satisfaction	5
		Positive & negative affect	6
		Eudaimonic well-being	18
		Loneliness	9
		Value fulfillment	11
	Political attitudes	General attitudes	14
		Threat perceptions	6
		Perceived societal marginalization	6
		Social dominance orientation	8
		Right-wing authoritarianism	9
		Conspiracy mentality (COVID-related)	5
	COVID-19	Brief COPE (COVID-related)	28
		Risk estimation	4
		Evaluation	9
		Exposure and media consumption	8
		Emotional & social impact	20
		Vaccination	9
		Getting back to normal	10
State (up to 112x)	Social interactions	Interaction medium, partner(s), topic(s), and evaluation	12
		Intergroup contact, co-rumination	5
	Last activities	Activity place, type, duration, and evaluation	18
	Well-being	State affect and self-esteem	7
		Social inclusion, value fulfillment, energy level	7
	Personality	Personality states	6
Daily (up to 28x)	COVID-19	Infection, symptoms, vaccination, quarantine	6
		Concerns, optimism, political evaluations	5
		Home-office	2
	Attitudes towards minoritized groups	Prejudices	2
		Threat perceptions	2
		Similarity perceptions	2

Note: This table presents an overview of the assessed constructs in the international ESM study. Some items and constructs are not included for conciseness (e.g., items regarding the outbreak of war in Ukraine). For a complete overview, see the codebook: osf.io/dhmpy/.

2.3 | Data cleaning and quality checks

To counteract careless responding of participants, we flagged suspicious data records to allow researchers working with the data to decide which data inclusion criteria are best suited for their specific research questions. Still, we encourage researchers to remove the suspicious data records to enhance the data quality or to transparently compare results pertaining to the reduced and non-reduced datasets. Our approach followed the recommendations by Curran (2016), Meade and Craig (2012), and Geeraerts and Kuppens (2020). That is, we flagged trait, state, and daily entries based on criteria associated with carelessness, inconsistency, highly unrealistic answers, and response times. An exact overview of the criteria (see Table A1 in the supplementary materials) and the code used for identifying suspicious respondents can be found in the OSF project (see osf.io/dhmpy/). Our approach resulted in 9.5% of the trait, 2.8% of the state, and 3.9% of the daily entries flagged with respect to at least one criterion.

2.4 | Sample characteristics

Figure 3 illustrates the total number of state measurements in each country worldwide. In addition, Table 2 provides more in-depth information on the data obtained in countries in which at least five participants contributed more than five ESM measurements (for conciseness). An analogous table for all countries (without the cutoff) is included in the supplementary materials (Table A2).

As can be seen in Table 2, the international ESM study of the CoCo project contains trait-level data of around 7,500 participants from countries across all populated continents. Over 4,000 participants provided more than five ESM questionnaires and an average of 37 state and 14 daily assessments, allowing researchers to investigate numerous research questions with complex statistical models in a well-powered, international sample. More than 3,000 participants completed the whole four-week study including the post-survey, which overall results in more than 200,000 ESM measurements and close to 75,000 daily measurements across countries.

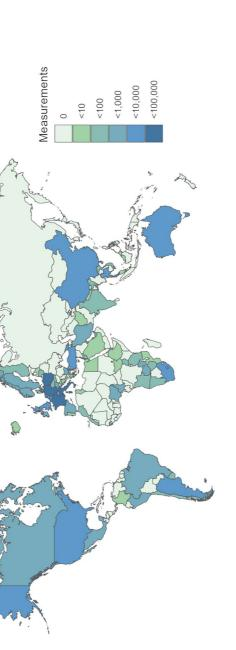
The sample includes individuals across the whole adult age range (Min = 18, Max = 91, M = 30). In most countries, samples have more female than male participants, with females making up 72% of the overall sample. At the point of entering the study, about half of the participants had completed at least some university education (48%) and most were either students (48%) or working full- or part-time (35%). A substantial proportion of the participants indicated having an immigrant background (14%). In general, the sample includes participants from all populated continents, even though response rates tended to be higher in Western, educated, industrialized, rich, and democratic (WEIRD; Henrich et al., 2010) countries.

3 | POTENTIAL USES OF DATA

The international dataset presented here is well-suited for describing, predicting, and understanding individual differences in well-being during times of crisis. First, the large sample permits descriptive studies of basic patterns of traitand state-level well-being with good statistical power. Such effects can be compared across countries with different cultural backgrounds to gain a better understanding of global patterns and the robustness of effects. Moreover, the longitudinal data allow researchers to examine trajectories of variables over time. While our data do not alone permit comparisons of well-being levels observed during versus before the pandemic, such comparisons might be possible by combining our data with ESM data collected elsewhere in the preceding years. Moreover, the longitudinal nature of this data collection project allows researchers to incorporate indices of the severity of the pandemic (e.g., infection numbers or the University of Oxford's stringency index; Hale et al., 2021) to investigate its influence on well-being levels over time, or to consider specific events and acute crises. For example, we have used the data of the CoCo project to explore individuals' well-being around the outbreak of war in Ukraine across countries, investigating the

7 of 18

WILEY-





Country	N Pre	N ESM > 5	N Post	ESM 25%	ESM 75%	% female	Age mean	Age min	Age max	M daily	Mean M daily	M ESM	Mean M ESM
Total	7490	4326	3102	2021-12-24	2022-04-27	71.5	30	18	91	73,295	14.4	207,263	37
Argentina	70	43	25	2022-02-06	2022-02-25	74.3	29.7	18	58	574	11.7	1500	28.6
Australia	118	62	36	2022-02-10	2022-04-08	72.9	32.6	18	75	834	10.7	2438	26.5
Austria	10	8	9	2021-11-26	2022-05-12	06	31.1	19	61	160	17.8	389	43.3
Belgium	50	27	21	2022-04-07	2022-04-29	64	30.7	18	65	513	16	1555	42.2
Brazil	37	19	13	2022-02-02	2022-02-21	64.9	38.2	19	79	337	13.5	919	30.9
Canada	21	11	с	2022-05-14	2022-06-20	76.2	32.1	19	72	113	9.4	351	19.6
China	86	58	38	2022-04-27	2022-05-13	62.8	22.8	18	53	606	13.6	3243	46
France	855	497	305	2022-04-08	2022-05-09	74.4	26.8	18	83	7507	13	21,668	33.5
Georgia	337	194	120	2022-04-04	2022-04-23	84.9	26.2	18	66	2817	12	8048	31.5
Germany	1507	1182	981	2021-11-10	2022-01-04	81.7	32.4	18	91	24,121	18.7	70,557	52.4
Iran	45	15	10	2022-05-07	2022-05-23	75.6	36.9	18	55	179	9.9	352	17.1
Israel	46	30	26	2022-06-30	2022-07-17	78.3	33.1	20	72	470	12.7	1259	32.7
Italy	760	640	544	2022-03-16	2022-03-31	77	23	18	76	10,959	16.1	32,617	46.7
Mexico	14	10	4	2022-02-19	2022-03-15	57.1	38.8	18	68	138	12.5	350	29.7
Netherlands	36	23	14	2022-02-17	2022-03-08	75	33.5	18	72	424	16.3	1137	38.5
Poland	666	507	350	2022-05-09	2022-05-27	64.8	39.5	18	83	8763	12.9	19,410	27.1
South Africa	400	177	91	2022-03-07	2022-05-08	75.8	31.9	18	78	2254	10.2	6628	22.3
Spain	10	8	4	2021-11-29	2022-04-03	80	27.7	20	45	110	12.2	206	23.2
Switzerland	215	129	86	2022-04-12	2022-04-30	71.6	26.7	18	84	2301	14.8	6399	35.6
Thailand	538	123	43	2022-06-12	2022-07-02	38.1	21.6	18	69	1168	6.3	2972	12.6
Turkey	783	248	131	2022-02-25	2022-06-06	71.8	27.4	18	62	3446	10.1	9879	24.1
United Kingdom	226	187	165	2022-02-03	2022-04-12	81	24.3	18	83	3114	16.1	9837	48.6
USA	202	64	51	2022-06-16	2022-07-06	50	47	18	82	1149	13.8	2963	27.2
Note: This table contains all countries in which at lea	ntains all	countries in w	/hich at le;		ts provided mo	ire than five	ESM measure	sments. The	first, bold n	ow contain	ist 5 participants provided more than five ESM measurements. The first, bold row contains the overall descriptive and summary	riptive and	summary
statistics across all countries. One ESM/daily measurement refers to one measurement occasion on which a participant provided responses to a subset/all of the items in the state.	countrie	s. One ESM/d	aily measu	irement refers t	o one measure	ment occasi	on on which ¿	a participan	t provided re	ssponses to	o a subset/all of tl	he items in	the state/
daily survey. "N Pre/ESM >5/Post" are the numbers	e/ESM >5	5/Post" are th	e numbers	s of participants	who provided	the pre-surv	/ey, more thai	n five ESM ı	neasuremer	ts, and th∈	of participants who provided the pre-survey, more than five ESM measurements, and the post-survey, respectively. "ESM	pectively. "E	SM
25%/75%" are the dates at which 25% and 75% of	dates at '	which 25% ar.		the completed l	ESM measuren	nents had be	en provided i	in the respe	ctive countr	y. "M daily _.	the completed ESM measurements had been provided in the respective country. "M daily/ESM" are the total numbers of daily and	al numbers	of daily and

TABLE 2 Overall and country-specific descriptive and summary statistics (with cutoff).

SCHARBERT ET AL.

WILEY

ESM measurements, respectively. "Mean M daily/ESM" are the mean numbers of provided daily and ESM surveys per participant, respectively. For an overview of the number of ESM

measurements answered per participant, see Figure A1 in the supplementary materials.

^{10 of 18} WILEY

hypothesis that individuals show different well-being trajectories depending on their trait Stability levels (Scharbert, Humberg, et al., 2023).

Second, the international ESM study provides the opportunity to develop predictive models of differences in well-being. Importantly, such models need to account for the nested data structure of the study presented here (i.e., measurements nested in persons). For example, to predict individual differences in trajectories of well-being, one could extract the interindividual differences in well-being trajectories via multilevel modeling (i.e., the random slopes) and then predict these differences using machine learning. To overcome this two-step approach, we are currently developing novel machine-learning methods that adequately incorporate the nested data structure in a one-step prediction of interindividual differences in well-being trajectories (Hätscher et al., 2023).

Third, our data allow researchers to investigate trait- and state-level variables in concert to understand processes underlying individual differences. For example, following the theoretical framework of the CoCo project illustrated in Figure 1, we have examined how social perception may help to understand the links between personality and well-being. Specifically, we have found results concordant with our hypotheses that specific personality traits are linked to individuals' overall tendency to perceive social interactions positively and that these traits are linked to individuals' reactivity in their well-being to such positive interpersonal perceptions (Scharbert, Kroencke, et al., 2023). Uncovering these mediation and moderation effects can shed new light on processes underlying differences in well-being.

All in all, the international ESM study of the CoCo project provides an important step toward describing, predicting, and understanding individual differences in well-being during the COVID-19 pandemic and in general. There are many additional ways to use the data and numerous research questions to which they could be applied. Therefore, we encourage researchers to incorporate the CoCo data into their research. Interested researchers can find a standardized collaboration request form on the project's OSF-page: osf.io/dhmpy/. We welcome collaboration requests from all disciplines.

AFFILIATIONS

¹University of Münster, Münster, Germany ²LMU Munich, Munich, Germany ³Osnabrück University, Osnabrück, Germany ⁴University of Texas at Austin / University of Melbourne, Austin / Melbourne USA / Australia ⁵Stanford University, Stanford, California, USA ⁶Columbia Business School, New York, New York, USA ⁷University of St.Gallen, St Gallen, Switzerland ⁸Imperial College London, London, UK ⁹National University of the Northeast, Corrientes, Argentina ¹⁰Catholic University of Cuyo, San Juan, Argentina ¹¹Pontifical Catholic University of Rio de Janeiro, Rio de Janeiro, Brazil ¹²University of British Columbia, Vancouver, Columbia, Canada ¹³Isfahan University of Medical Sciences, Isfahan, Iran ¹⁴University of Oxford, Oxford, UK ¹⁵Catholic University of Petrópolis, Rio de Janeiro, Brazil ¹⁶University of Calgary, Calgary, Alberta, Canada ¹⁷Strasbourg University, Strasbourg, France ¹⁸Chulalongkorn University, Bangkok, Thailand ¹⁹University of Pretoria, Pretoria, South Africa ²⁰University of Sussex, Brighton, UK ²¹Universidade Federal de Santa Catarina, Florianopolis, Brazil

WILEY -|11 of 18

²²Bar Ilan University, Ramat Gan, Israel ²³University of South Africa, Pretoria, South Africa ²⁴American University of Kuwait, Safat, Kuwait ²⁵Polish Academy of Sciences, Warszawa, Poland ²⁶University of Campania "Luigi Vanvitelli", Caserta, Italy ²⁷Utrecht University, Utrecht, Netherlands ²⁸Ivane Javakhishvili Tbilisi State University, Tbilisi, Georgia ²⁹Çankaya University, Ankara, Turkey ³⁰Durham University, Durham, UK ³¹Ruhr University Bochum, Bochum, Germany ³²Massachusetts Institute of Technology, Cambridge, Massachusetts, USA³³University of Amsterdam, Amsterdam, Netherlands ³⁴University of Milano-Bicocca, Milano, Italy ³⁵Deakin University, Burwood, Australia ³⁶University of Bern, Bern, Switzerland ³⁷SWPS University, Warszawa, Poland ³⁸University of Chicago, Chicago, Illinois, USA ³⁹Federal University of Paraíba, Florianópolis, Brazil ⁴⁰University of Brasilia, Brasilia, Brazil ⁴¹Ghent University, Gent, Belgium ⁴²Foundation for Professional Development, Pretoria, South Africa

ACKNOWLEDGEMENTS

This research was supported by funding provided to Mitja D. Back, Markus Bühner, and Maarten van Zalk by the German Research Foundation under grant numbers BA 3731/11-1, BU 1414/3-1, and ZA 1147/1-1. The funders had no role in study design, data collection and analysis, decision to publish, or preparation of the manuscript. We are grateful to Carolin Albrecht, Cosima Heinen, Paula Horntrich, Ricarda Luther, Rebekka Schlenker, Johanna Schmid, Anna Schnickmann, and Nele Werner for their help with conducting and documenting the data collection.

CONFLICT OF INTEREST STATEMENT

The authors declare no conflicts of interest.

ORCID

Julian Scharbert https://orcid.org/0000-0003-3020-2976 Thomas Reiter https://orcid.org/0000-0002-7443-4173 Sophia Sakel https://orcid.org/0000-0002-6326-8018 Julian ter Horst https://orcid.org/0000-0002-2555-4742 Katharina Geukes https://orcid.org/0000-0002-7424-306X Samuel D. Gosling https://orcid.org/0000-0001-8970-591X Gabriella Harari https://orcid.org/0000-0001-9258-9075 Lara Kroencke https://orcid.org/0000-0002-4660-7428 Sandra Matz https://orcid.org/0000-0002-4660-7428 Sandra Matz https://orcid.org/0000-0002-969-4403 Ramona Schoedel https://orcid.org/0000-0002-5301-5332 Clemens Stachl https://orcid.org/0000-0002-4498-3067 Sanaz Talaifar https://orcid.org/0000-0002-4918-9575 Natalia M. A. Aguilar https://orcid.org/0000-0001-7894-1335

171519004, 2023. 10. Downloaded from https://compass.onlinelibrary.wiley.com.doi/10.11111/spc3.12813 by South African Medical Research. Wiley Online Library on [19/02/02], See the Terms and Conditions (https://allinelibrary.wiley.com.terms-and-conditions) on Wiley Online Library for rules of use; O Anticles are governed by the applicable Creative Commons Lienses

$\frac{12 \text{ of } 18}{12 \text{ of } 18}$ WILEY

Dayana Amante D https://orcid.org/0000-0001-6964-4355 Sibele D. Aquino () https://orcid.org/0000-0003-1391-0911 Franco Bastias b https://orcid.org/0000-0002-9477-1417 Jeremy C. Biesanz D https://orcid.org/0000-0003-1698-3630 Alireza Bornamanesh 🕩 https://orcid.org/0000-0002-6207-4238 Chloe Bracegirdle D https://orcid.org/0000-0002-9936-2735 Luís A. M. Campos D https://orcid.org/0000-0002-2707-5593 Maria C. Ceballos D https://orcid.org/0000-0002-4520-2904 Bruno Chauvin b https://orcid.org/0000-0002-7712-9246 Sopa Choychod D https://orcid.org/0000-0002-1399-840X Nicoleen Coetzee D https://orcid.org/0000-0001-7642-7308 Vlad Costin D https://orcid.org/0000-0002-5413-8174 Gustavo d. S. Machado D https://orcid.org/0000-0003-3744-3115 Anna Dorfman Dhttps://orcid.org/0000-0002-4175-1631 Monika dos Santos D https://orcid.org/0000-0003-2674-7922 Rita W. El-Haddad D https://orcid.org/0000-0001-9614-6634 Małgorzata Fajkowska 🕩 https://orcid.org/0000-0002-4418-2294 Augusto Gnisci 🕩 https://orcid.org/0000-0003-0429-3405 Stavros Hadjisolomou D https://orcid.org/0000-0002-0861-2066 William W. Hale https://orcid.org/0000-0002-5666-2244 Maayan Katzir () https://orcid.org/0000-0002-0498-9093 Lili Khechuashvili D https://orcid.org/0000-0003-0219-7276 Gholamreza Kheirabadi 🕒 https://orcid.org/0000-0002-2360-3459 Alexander Kirchner-Häusler D https://orcid.org/0000-0002-2406-7635 Aslı Göncü Köse 🕩 https://orcid.org/0000-0001-7740-7958 Patrick Ferdinand Kotzur D https://orcid.org/0000-0002-5193-3359 Sarah Kritzler b https://orcid.org/0000-0002-9682-1502 Jackson G. Lu D https://orcid.org/0000-0002-0144-9171 Khatuna Martskvishvili D https://orcid.org/0000-0003-2611-3655 Francesca Mottola b https://orcid.org/0000-0002-2765-5248 Martin Obschonka D https://orcid.org/0000-0002-0853-7166 Stefania Paolini D https://orcid.org/0000-0003-4958-1013 Marco Perugini 🕩 https://orcid.org/0000-0002-4864-6623 Odile Rohmer () https://orcid.org/0000-0003-3998-7570 Yasser Saeedian D https://orcid.org/0000-0002-9258-9857 Jintana Sarayuthpitak 🕑 https://orcid.org/0000-0003-1521-352X Sabine Sczesny D https://orcid.org/0000-0002-1666-1263 Ida Sergi 🕩 https://orcid.org/0000-0001-8073-1150 Ewa Skimina D https://orcid.org/0000-0002-2888-4691 Thomas Talhelm b https://orcid.org/0000-0002-0954-5758 Kamonwan Tangdhanakanond b https://orcid.org/0000-0002-2424-3512 Tuluce Tokat https://orcid.org/0000-0002-4810-3434 Ana R. R. Torres () https://orcid.org/0000-0002-3161-0309 Claudio V. Torres D https://orcid.org/0000-0002-3727-7391 Jasper Van Assche 🕩 https://orcid.org/0000-0002-2570-2928 George G. Wolvaardt D https://orcid.org/0000-0001-6174-591X Aslı Yalçın 🕩 https://orcid.org/0000-0003-0184-3918

Markus Bühner ^D https://orcid.org/0000-0002-0597-8708 Maarten van Zalk ^D https://orcid.org/0000-0002-0185-8805 Mitja D. Back ^D https://orcid.org/0000-0003-2186-1558

ENDNOTE

¹ Whenever we refer to "all continents" in this paper, this excludes Antarctica.

REFERENCES

- Anglim, J., & Horwood, S. (2021). Effect of the COVID-19 pandemic and Big Five personality on subjective and psychological well-being. Social Psychological and Personality Science, 12(8), 1527–1537. https://doi.org/10.1177/1948550620983047
- Arslan, R. C., Walther, M. P., & Tata, C. S. (2020). Form: A study framework allowing for automated feedback generation and complex longitudinal experience-sampling studies using R. *Behavior Research Methods*, 52(1), 376–387. https://doi. org/10.3758/s13428-019-01236-y
- Back, M. D. (2021). Social interaction processes and personality. In J. F. Rauthman (Ed.), The Handbook of Personality Dynamics and Processes (pp. 183–226). Elsevier. https://doi.org/10.1016/b978-0-12-813995-0.00008-x
- Back, M. D., Branje, S., Eastwick, P. W., Human, L. J., Penke, L., Sadikaj, G., Slatcher, R. B., Thielmann, I., van Zalk, M. H. W., & Wrzus, C. (2023). Personality and social relationships: What do we know and where do we go. *Personality Science*, 4, 1–32. https://doi.org/10.5964/ps.7505
- Berkessel, J. B., Ebert, T., Gebauer, J. E., Jonsson, T., & Oishi, S. (2022). Pandemics initially spread among people of higher (not lower) social status: Evidence from COVID-19 and the Spanish Flu. Social Psychological and Personality Science, 13(3), 722–733. https://doi.org/10.1177/19485506211039990
- Buecker, S., & Horstmann, K. T. (2021). Loneliness and social isolation during the COVID-19 pandemic. European Psychologist, 26(4), 272–284. https://doi.org/10.1027/1016-9040/a000453
- Buecker, S., Horstmann, K. T., Krasko, J., Kritzler, S., Terwiel, S., Kaiser, T., & Luhmann, M. (2020). Changes in daily loneliness for German residents during the first four weeks of the COVID-19 pandemic. *Social Science & Medicine*, 265, 113541. https://doi.org/10.1016/j.socscimed.2020.113541
- Butler, E. A., & Randall, A. K. (2013). Emotional coregulation in close relationships. Emotion Review, 5(2), 202–210. https://doi. org/10.1177/1754073912451630
- Collins, R. N., Mandel, D. R., & Schywiola, S. S. (2021). Political identity over personal impact: Early U.S. reactions to the COVID-19 pandemic. Frontiers in Psychology, 12, 607639. https://doi.org/10.3389/fpsyg.2021.607639
- Csikszentmihalyi, M., & Larson, R. (1987). Validity and reliability of the experience-sampling method. *The Journal of Nervous* and Mental Disease, 175(9), 526–536. https://doi.org/10.1097/00005053-198709000-00004
- Curran, P. G. (2016). Methods for the detection of carelessly invalid responses in survey data. Journal of Experimental Social Psychology, 66, 4–19. https://doi.org/10.1016/j.jesp.2015.07.006
- Drefahl, S., Wallace, M., Mussino, E., Aradhya, S., Kolk, M., Brandén, M., Malmberg, B., & Andersson, G. (2020). A population-based cohort study of socio-demographic risk factors for COVID-19 deaths in Sweden. *Nature Communications*, 11(1), 5097. https://doi.org/10.1038/s41467-020-18926-3
- Echterhoff, G., Higgins, E. T., & Levine, J. M. (2009). Shared reality: Experiencing commonality with others' inner states about the world. Perspectives on Psychological Science, 4(5), 496–521. https://doi.org/10.1111/j.1745-6924.2009.01161.x
- Geeraerts, J., & Kuppens, P. (2020). Investigating careless responding detection techniques in experience sampling methods (ESM). Research Group of Quantitative Psychology and Individual Difference (KU Leuven). osf.io/d798j.
- Hale, T., Angrist, N., Goldszmidt, R., Kira, B., Petherick, A., Phillips, T., Webster, S., Cameron-Blake, E., Hallas, L., Majumdar, S., & Tatlow, H. (2021). A global panel database of pandemic policies (Oxford COVID-19 Government Response Tracker). *Nature Human Behaviour*, 5(4), 529–538. https://doi.org/10.1038/s41562-021-01079-8
- Han, Q., Zheng, B., Cristea, M., Agostini, M., Bélanger, J. J., Gützkow, B., Kreienkamp, J., & Leander, N. P. (2023). Trust in government regarding COVID-19 and its associations with preventive health behaviour and prosocial behaviour during the pandemic: A cross-sectional and longitudinal study. *Psychological Medicine*, 53(1), 149–159. https://doi. org/10.1017/S0033291721001306
- Hätscher, O., Grunenberg, E., Klinz, J., Scharbert, J., & Back, M. D. (2023). A machine-learning approach to the prediction of individual differences in psychological reactivities. Department of Psychology, University of Münster. [Manuscript in preparation].
- Henrich, J., Heine, S. J., & Norenzayan, A. (2010). The weirdest people in the world? Behavioral and Brain Sciences, 33(2–3), 61–83. https://doi.org/10.1017/S0140525X0999152X

- Krämer, M. D., Roos, Y., Richter, D., & Wrzus, C. (2022). Resuming social contact after months of contact restrictions: Social traits moderate associations between changes in social contact and well-being. *Journal of Research in Personality*, 98, 104223. https://doi.org/10.1016/j.jrp.2022.104223
- Kroencke, L., Geukes, K., Utesch, T., Kuper, N., & Back, M. D. (2020). Neuroticism and emotional risk during the COVID-19 pandemic. *Journal of Research in Personality*, 89, 104038. https://doi.org/10.1016/j.jrp.2020.104038
- Kroencke, L., Harari, G. M., Back, M. D., & Wagner, J. (2023). Well-being in social interactions: Examining personality-situation dynamics in face-to-face and computer-mediated communication. *Journal of Personality and Social Psychology*, 124(2), 437–460. https://doi.org/10.1037/pspp0000422
- Kroencke, L., Humberg, S., Breil, S. M., Geukes, K., Zoppolat, G., Balzarini, R. N., Alonso-Ferres, M., Slatcher, R. B., & Back, M. D. (in press-a). Did extraverts really suffer more than introverts? Extraversion, social interactions, and well-being in the time of COVID-19. *Journal of Personality and Social Psychology*.
- Leary, M. R., & Baumeister, R. F. (2000). The nature and function of self-esteem: Sociometer theory, Advances in Experimental Social Psychology (Vol. 32, pp. 1–62). https://doi.org/10.1016/S0065-2601(00)80003-9
- Linka, K., Peirlinck, M., Sahli Costabal, F., & Kuhl, E. (2020). Outbreak dynamics of COVID-19 in Europe and the effect of travel restrictions. Computer Methods in Biomechanics and Biomedical Engineering, 23(11), 710–717. https://doi.org/10. 1080/10255842.2020.1759560
- Lu, J. G. (2023). Two large-scale global studies on COVID-19 vaccine hesitancy over time: Culture, uncertainty avoidance, and vaccine side-effect concerns. *Journal of Personality and Social Psychology*, 124(4), 683–706. https://doi.org/10.1037/ pspa0000320
- Lu, J. G., Jin, P., & English, A. S. (2021). Collectivism predicts mask use during COVID-19. Proceedings of the National Academy of Sciences of the United States of America, 118(23). https://doi.org/10.1073/pnas.2021793118
- Meade, A. W., & Craig, S. B. (2012). Identifying careless responses in survey data. Psychological Methods, 17(3), 437–455. https://doi.org/10.1037/a0028085
- Modersitzki, N., Phan, L. V., Kuper, N., & Rauthmann, J. F. (2021). Who is impacted? Personality predicts individual differences in psychological consequences of the COVID-19 pandemic in Germany. Social Psychological and Personality Science, 12(6), 1110–1130. https://doi.org/10.1177/1948550620952576
- Morina, N., Kip, A., Hoppen, T. H., Priebe, S., & Meyer, T. (2021). Potential impact of physical distancing on physical and mental health: A rapid narrative umbrella review of meta-analyses on the link between social connection and health. BMJ Open, 11(3), e042335. https://doi.org/10.1136/bmjopen-2020-042335
- Möttus, R., Wood, D., Condon, D. M., Back, M., Baumert, A., Costantini, G., Epskamp, S., Greiff, S., Johnson, W., Lukaszewski, A., Murray, A. L., Revelle, W., Wright, A. G., Yarkoni, T., Ziegler, M., & Zimmermann, J. (2020). Descriptive, predictive and explanatory personality research: Different goals, different approaches, but a shared need to move beyond the Big Few traits. European Journal of Personality, 34(6), 1175–1201. https://doi.org/10.1002/per.2311
- Müller, S. R., Delahunty, F., & Matz, S. C. (2023). The impact of the early stages of COVID-19 on mental health in the United States, Germany, and the United Kingdom. Journal of Personality and Social Psychology, 124(3), 620–639. https://doi. org/10.1037/pspp0000459
- Prati, G., & Mancini, A. D. (2021). The psychological impact of COVID-19 pandemic lockdowns: A review and meta-analysis of longitudinal studies and natural experiments. *Psychological Medicine*, 51(2), 201–211. https://doi.org/10.1017/S0033291721000015
- Rammstedt, B., Lechner, C. M., & Weiß, B. (2022). Does personality predict responses to the COVID-19 crisis? Evidence from a prospective large-scale study. European Journal of Personality, 36(1), 47–60. https://doi.org/10.1177/0890207021996970
- Rathod, S., Pallikadavath, S., Young, A. H., Graves, L., Rahman, M. M., Brooks, A., Soomro, M., Rathod, P., & Phiri, P. (2020). Psychological impact of COVID-19 pandemic: Protocol and results of first three weeks from an international cross-section survey - focus on health professionals. *Journal of Affective Disorders Reports*, 1, 100005. https://doi. org/10.1016/j.jadr.2020.100005
- Rau, R., Nestler, W., Dufner, M., & Nestler, S. (2021). Seeing the best or worst in others: A measure of generalized other-perceptions. Assessment, 28(8), 1897–1914. https://doi.org/10.1177/1073191120905015
- Rudolph, C. W., Allan, B., Clark, M., Hertel, G., Hirschi, A., Kunze, F., Shockley, K., Shoss, M., Sonnentag, S., & Zacher, H. (2021). Pandemics: Implications for research and practice in industrial and organizational psychology. *Industrial and Organizational Psychology*, 14(1–2), 1–35. https://doi.org/10.1017/iop.2020.48
- Salari, N., Hosseinian-Far, A., Jalali, R., Vaisi-Raygani, A., Rasoulpoor, S., Mohammadi, M., Rasoulpoor, S., & Khaledi-Paveh, B. (2020). Prevalence of stress, anxiety, depression among the general population during the COVID-19 pandemic: A systematic review and meta-analysis. *Globalization and Health*, 16(1), 57. https://doi.org/10.1186/s12992-020-00589-w
- Scharbert, J., Humberg, S., Kroencke, L., Reiter, T., Sakel, S., Horst, J. ter, Geukes, K., Gosling, S., Harari, G., Matz, S., Schoedel, R., Stachl, C., Aguilar, N. M. A., Amante, D., Aquino, S. D., Bastias, F., Bornamanesh, A., Bracegirdle, C., Chauvin, B., . . , & Back, M. D. (2023). *How the outbreak of war in Ukraine impaired psychological well-being across nations*. Department of Psychology, University of Münster. [Manuscript under revision].

WILEY $^{15 \text{ of } 18}$

- Scharbert, J., Kroencke, L., Reiter, T., Sakel, S., Horst, J. ter, van Zalk, M. H. W., Bühner, M., & Back, M. D. (2023). Personality and well-being: The role of interpersonal perception processes. Department of Psychology, University of Münster. [Manuscript in preparation].
- van Bavel, J. J., Cichocka, A., Capraro, V., Sjåstad, H., Nezlek, J. B., Pavlović, T., Alfano, M., Gelfand, M. J., Azevedo, F., Birtel, M. D., Cislak, A., Lockwood, P. L., Ross, R. M., Abts, K., Agadullina, E., Aruta, J. J. B., Besharati, S. N., Bor, A., Choma, B. L., .., & Boggio, P. S. (2022). National identity predicts public health support during a global pandemic. *Nature Communications*, 13(1), 517. https://doi.org/10.1038/s41467-021-27668-9
- van Zalk, M. H. W., Branje, S. J. T., Denissen, J., van Aken, M. A. G., & Meeus, W. H. J. (2011). Who benefits from chatting, and why? The roles of extraversion and supportiveness in online chatting and emotional adjustment. *Personality and Social Psychology Bulletin*, 37(9), 1202–1215. https://doi.org/10.1177/0146167211409053
- Vindegaard, N., & Benros, M. E. (2020). Covid-19 pandemic and mental health consequences: Systematic review of the current evidence. Brain, Behavior, and Immunity, 89, 531–542. https://doi.org/10.1016/j.bbi.2020.05.048
- WHO (2020). WHO COVID-19 dashboard. World Health Organization. Available online: https://covid19.who.int/
- Willroth, E. C., Smith, A. M., Graham, E. K., Mroczek, D. K., Shallcross, A. J., & Ford, B. Q. (2022). Emotional responses to a global stressor: Average patterns and individual differences. *European Journal of Personality*, 089020702210944. https://doi.org/10.1177/08902070221094448
- Wrzus, C., & Neubauer, A. B. (2022). Ecological momentary assessment: A meta-analysis on designs, samples, and compliance across research fields. Assessment, 30(3). https://doi.org/10.1177/10731911211067538
- Yarkoni, T., & Westfall, J. (2017). Choosing prediction over explanation in psychology: Lessons from machine learning. Perspectives on Psychological Science, 12(6), 1100–1122. https://doi.org/10.1177/1745691617693393

AUTHOR BIOGRAPHIES

Julian Scharbert is a research associate at the University of Münster, Germany.

Thomas Reiter is a research associate at LMU Munich, Germany.

Sophia Sakel is a research associate at LMU Munich, Germany.

Julian ter Horst is a research associate at Osnabrück University, Germany.

Katharina Geukes is a senior researcher at the University of Münster, Germany.

Samuel D. Gosling is a professor in the Department of Psychology at the University of Texas, Austin.

Gabriella Harari is an assistant professor of communication at Stanford University, California.

Lara Kroencke is a research associate at the University of Münster, Germany.

Sandra Matz is an associate professor of management at Columbia Business School in New York.

Ramona Schoedel is a postdoctoral researcher at LMU Munich, Germany.

Maor Shani is a postdoctoral researcher at Osnabrück University, Germany.

Clemens Stachl is an associate professor of behavioral science at the University of St. Gallen, Switzerland.

Sanaz Talaifar is an assistant professor in organisational behaviour at Imperial College London, United Kingdom.

Natalia M. A. Aguilar is a postdoctoral researcher in veterinary sciences at the National University of the Northeast-Argentina.

SCHARBERT ET AL.

Dayana Amante is an associate professor of psychopathology at the Catholic University of Cuyo and Ph.D.-fellow of the National Scientific and Technical Research Council (CONICET), Argentina.

Sibele D. Aquino is a postdoctoral researcher in the Department of Psychology at the Pontifical Catholic University of Rio de Janeiro, Brazil.

Franco Bastias is a visiting researcher of the Cluster of Excellence "The Politics of Inequality" at the University of Konstanz, Germany.

Jeremy C. Biesanz is a professor of quantitative and personality psychology at the University of British Columbia, Canada.

Alireza Bornamanesh is BSCR at the Medical University Hospital of Isfahan (MUI), Iran.

Chloe Bracegirdle is a research fellow at Nuffield College, University of Oxford, United Kingdom.

Luís A. M. Campos is a professor at the Pontifical Catholic University of Rio de Janeiro - PUC-Rio, Brazil.

Maria C. Ceballos is an assistant professor in the Faculty of Veterinary Medicine at the University of Calgary, Canada.

Bruno Chauvin is an associate professor of psychology of individual differences and psychometrics at the University of Strasbourg, France.

Sopa Choychod is a postdoctoral researcher in health and physical education at the Chulalongkorn University, Thailand.

Nicoleen Coetzee is an associate professor in the Department of Psychology at the University of Pretoria, South Africa.

Vlad Costin is a lecturer in psychology at the University of Sussex, United Kingdom.

Gustavo d. S. Machado is a research associate at the Federal University of Santa Catarina, Brazil.

Anna Dorfman is an assistant professor in the Department of Psychology at Bar-Illan University, Israel.

Monika dos Santos is a professor in the Department of Psychology at the University of South Africa.

Rita W. El-Haddad is an Assistant Professor of Psychology at the American University of Kuwait.

Małgorzata Fajkowska is an associate professor of personality and individual differences psychology at the Institute of Psychology, Polish Academy of Sciences, Warsaw.

Augusto Gnisci is a professor of psychometrics at the University of Campania "Luigi Vanvitelli", Italy.

Stavros Hadjisolomou is an assistant professor of psychology at the American University of Kuwait.

William W. Hale III is an associate professor at Utrecht University, the Netherlands.

WILEY

$\mathsf{WILEY}^{-17\,\mathsf{of}\,18}$

Maayan Katzir is an assistant professor of psychology at the Interdisciplinary Conflict Resolution, Management, and Negoitation Program at Bar-Illan University, Israel.

Lili Khechuashvili is an associate professor of psychology at Tbilisi State University, Georgia.

Gholamreza Kheirabadi is a professor of psychiatry at the Isfahan University of Medical Sciences, Iran.

Alexander Kirchner-Häusler is a postdoctoral researcher in cultural psychology at the University of Sussex, United Kingdom, and affiliate researcher at the Center for Social and Cultural Psychology at the KU Leuven, Belgium.

Aslı Göncü Köse is a professor of social psychology at the Çankaya University, Turkey.

Patrick Ferdinand Kotzur is an assistant professor of social psychology at Durham University, United Kingdom.

Sarah Kritzler is a research associate at the Ruhr University Bochum, Germany.

Jackson G. Lu is an associate professor of Work and Organization Studies at the MIT Sloan School of Management, Massachusetts.

Khatuna Martskvishvili is an associate professor of psychology at Tbilisi State University, Georgia.

Francesca Mottola is a Ph.D. student for sciences of the mind at the University of Campania "Luigi Vanvitelli", Italy.

Martin Obschonka is a professor of entrepreneurship at the Amsterdam Business School, University of Amsterdam, the Netherlands.

Stefania Paolini is a professor of social and intercultural psychology at Durham University, United Kingdom.

Marco Perugini is a professor of personality and social psychology at the University of Milano-Bicocca, Italy.

Odile Rohmer is a professor of social psychology at the University of Strasbourg, France.

Yasser Saeedian is a research associate in digital health at Deakin University, Australia.

Jintana Sarayuthpitak is a professor of health and physical education at the Chulalongkorn University, Thailand.

Sabine Sczesny is a professor of social psychology at the University of Bern, Switzerland.

Ida Sergi is a researcher and associate lecturer of general psychology at the University of Campania "Luigi Vanvitelli", Italy.

Ewa Skimina is an assistant professor of personality psychology at the SWPS University of Social Sciences and Humanities, Warsaw, Poland.

Thomas Talhelm is an associate professor of behavioral science at the University of Chicago Booth School of Business, Illinois.

18 of 18 | WILEY

Kamonwan Tangdhanakanond is an associate professor of educational measurement and evaluation at the Chulalongkorn University, Thailand.

Tuluce Tokat is a graduate of the Social and Organizational Psychology Master's program at Cankaya University, Turkey.

Ana R. R. Torres is a professor of social psychology at the Federal University of Paraiba, Brazil.

Claudio V. Torres is a professor of cross-cultural psychology at the Department of Basic Psychological Process of the University of Brasilia, Brazil.

Jasper Van Assche is a social, political, and cultural psychologist affiliated at Ghent University and the Université Libre de Bruxelles, Belgium.

George G. Wolvaardt is the managing director at Foundation for Professional Development, FPD, South Africa.

Aslı Yalçın is a lecturer at the Cankaya University, Department of Psychology, Turkey.

Markus Bühner is a professor for methods and assessment at LMU Munich, Germany.

Maarten van Zalk is a professor for developmental psychology at Osnabrück University, Germany.

Mitja D. Back is a professor of psychological assessment and personality psychology at the University of Münster, Germany.

SUPPORTING INFORMATION

Additional supporting information can be found online in the Supporting Information section at the end of this article.

How to cite this article: Scharbert, J., Reiter, T., Sakel, S., ter Horst, J., Geukes, K., Gosling, S. D., Harari, G., Kroencke, L., Matz, S., Schoedel, R., Shani, M., Stachl, C., Talaifar, S., Aguilar, N. M. A., Amante, D., Aquino, S. D., Bastias, F., Biesanz, J. C., Bornamanesh, A., ... Back, M. D. (2023). A global experience-sampling method study of well-being during times of crisis: The CoCo project. *Social and Personality Psychology Compass*, 17(10), e12813. https://doi.org/10.1111/spc3.12813